signal





Model ASM

Advanced Signal Multi-scanner

Calibrate 24 temperature sensors

Design your own calibration procedures - start calibrating and leave for other tasks. Save precious time and calibrate all sensors under exactly the same conditions

Data-logging for multiple sensorsSoftware for data logging of up to

Software for data logging of up to 24 sensors with user-defined interval

Prepared for future expansions

8 more channels for every ASM-800. Expand the system when required and save the investment until it is necessary

Calibrate any temperature sensor

Universal input to handle: 2-, 3-, 4-wire RTD's, TC's, transmitters, thermistors, thermo switches and voltage

Integrate with JOFRA instruments

Combine ASM with any JOFRA dry-block, JOFRA DTI reference thermometer or JOFRA ASC300 signal calibrator. Adds value to your existing JOFRA equipment

Reference sensor input included

Dedicate one input channel for your temperature reference sensor with an accuracy to 0.026°C / 0.047°F

Reduce the human factor uncertainty

Automatic procedures leave no space for operation errors

Documentation made easy

RS232 communication and JOFRACAL calibration software are included in the standard delivery

PRODUCT DESCRIPTION

The ASM series (Advanced Signal Multi-scanner) offers a unique time-saving and automatic solution to calibrate multiple temperature sensors simultaneously.

The ASM-800 series is designed for use where ever temperature measurement is critical and/or there is a need for traceable calibration documentation.

Easy, flexible and time-saving!



Features

The ASM series is a series of 8-channel scanners controlled by JOFRACAL software through a PC. Up to 3 ASM units can be stacked to calibrate up to 24 sensors at the same time. It can handle signals from 2-, 3- and 4 wire RTD's, TC's, transmitters, thermistors, temperature switches and voltage.

The solution includes the easy-to-use software JOFRACAL to set up, execute, print and save the valuable traceable calibration data - just connect the ASM to a PC through a RS232 cable.

JOFRACAL controls all JOFRA dry-block heating/cooling sources and includes the flexibility to use manual liquid baths, ice-points or dry-blocks. Connect the reference temperature sensor directly to the ASM-800 or use your existing JOFRA temperature reference device.

Furthemore the JOFRALOG software allows the user to use the ASM scanner as a data-logging device for up to 24 sensors.



Basic versions

The ASM-series is available in 3 versions depending on the kind of sensors to be measured.

ASM-801 has 8 universal plugs. This is a fixed screw terminal solution used to measure RTD's, TC's, mA, voltage, ohm, and transmitters. It measures the cold junction (CJ) temperature for each channel and is able to supply a very accurate cold junction (CJ) temperature compensation.

ASM-802 has 8 small TC plugs for measurement of TC sensors. This model also measures the cold junction (CJ) temperature for each channel and is able to supply a very accurate cold junction (CJ) temperature compensation.

ASM-803 has 8 LEMO plugs, which are primarily for measurement of RTD sensors. This solution makes it possible to measure current, voltage and ohm. It has built-in loop power supply for each channel.

Models

The ASM multi-scanner is made in an A and a B model. The ASM B model is the complete solution with integrated scanner and high accuracy multi signal measuring circuits. The ASM A model is less expensive and is designed to add 8 channel scanning capabilities to an existing instrument. The A model therefore needs the measuring capabilities from a JOFRA dry-block ATC B model, JOFRA ASC300 signal calibrator, DTI-1000 reference thermometer or an ASM B model.

A model

The A model use the measuring circuit of an existing instrument. This means that the normal set-up of the measuring equipment is used, and the multi-scanner then makes it possible to calibrate up to 8 sensors simultaneously. The built-in cold junction temperature measuring circuit ensures high accuracy when calibrating thermocouples. The A model is also capable of working without the JOFRACAL with a manual channel selector at the back.

The A model may transmit an analogue signal of up to 8 sensors to one connected measuring device. It is able to transmit signals up to 30VDC, 30 mA.

B model

The B model has the same functions as the A model, but it differs as it is not necessary to include a measuring instrument in the set-up, as the multi-scanner has build-in measurement capabilities.

The most important advantage of the B model is the fact that it is possible to obtain huge reductions in time of the calibration procedure. The B model is able to perform several measurements each second, whereas the A model as an example will spend approx. 15 seconds on each measurement, when connected to an ATC B model.

The B models is able to measure voltage up to 10V, resistance up to $4K\Omega$ and current up to 24mA.

True Ohm Measurement

The ASM-801 and ASM-803 employ state-of-the-art DC measuring techniques. To achieve high accuracy, the measuring principle used by the ASM is True Ohm Measurement thus eliminating the EMF from cables, sockets, and sensors.

True Ohm Measurement is a proven method to achieve accurate compensation for errors induced by thermal effects. The resistance is measured through the 4-wire system at 0.8 mA, after which the instrument takes a reading without any applied current. The second reading is the "error EMF".

Measurement of up to 24 sensors at the same time

For both ASM models it is possible to connect up to 3 ASM multi-scanners, enabling you to measure up to 24 sensors simultaneously. Both models are able to perform / transmit the following measurements: 2-, 3- and 4-wire RTD, TC signals with or without cold junction (CJ) compensation, thermistors, transmitters, current, voltage, and ohm sources / loads.

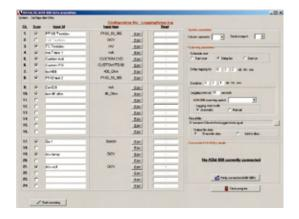
ASM-801 A/B and ASM 803 A/B both have built-in 24 V loop power for 4-20 mA transmitter.


Data-logging for multiple sensors

The data acquisition software JOFRALOG allows the user to utilitize the ASM multi-scanner as a data-logging device for multiple sensors. The JOFRALOG program allows the configuration and execution of a logging procedure collecting data from up to 24 sensors saving the data in a format compatible to Microsoft Excel.

JOFRALOG works with a ASM B model for collecting data from 8 channels. By adding 1 og 2 ASM A models, the number of channels may be expanded to 16 or 24. When the user has defined a scanning job, the user may store the configuration including sensor definitions for every channel in a configuration file. Whenever required the information may be loaded and reused. On start-up the previous configuration used is always loaded automatically saving the user a lot of time. Furthermore the uploaded information will be checked against the configuration to determine any conflicts.


JOFRALOG may be downloaded from www.jofra.com.






Combine the ASM signal multiscanner with any of your existing JOFRA dry-block or liquid bath calibrators. You can also use your JOFRA DTI reference thermometer or even the JOFRA ASC300 signal calibrator, which adds further value to your existing JOFRA equipment.

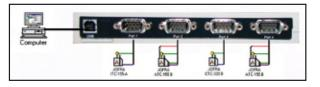
Picture 1: ASM-803 A connected to the input's of a JOFRA ATC B model and controlled by JOFRACAL.



Picture 2: ASM-803 B performing its own measurements in a JOFRA ITC-320 A including an STS reference sensor in channel one all controlled by JOFRACAL.



Picture 3: 2 ASM A models connected to the ASM B model, in order to obtain 24 channels. In this set-up the JOFRA ATC B model is used as a dry-block with the reference sensor connected to the reference input of the ATC. All controlled by JOFRACAL.



Edgeport converter - Order number 125002
The edgeport converter converts one USB port to four RS232
ports without external power supply. Tested with JOFRA calibrators and JOFRACAL calibration software

JOFRACAL CALIBRATION SOFTWARE

JOFRACAL calibration software ensures easy calibration of RTD's, thermocouples, transmitters, thermoswithes, pressure gauges and pressure switches. JOFRACAL can be used with JOFRA DPC-500, APC, CPC and IPI pressure calibrators, all JOFRA temperature calibrators, as well as JOFRA AMC910, ASC300 multi signal calibrator and ASM-800 signal multi scanner. When used with JOFRA ASM-800 signal multi scanner, JOFRACAL can perform a simultaneous semi automatic calibration on up to 24 pressure and/or temperature devices under test in any combination.

JOFRACAL software controls the complete calibration procedure, stores the results and provides a calibration audit trail through hard-copy certificates. All calibration data are stored for each sensor to monitor drift and optimise recalibration intervals. A scheduler feature allows planning of future calibrations.

Using JOFRACAL together with the ASM multi-scanner allows the user to customize all calibration routines. The software is easy-to-use so you do not have to be a programmer to configure your own calibration procedures. The software features prompts, menus, and help functions that guide you through the configuration process.

If up to three ASM multi-scanners are connected, the software enables the instruments to measure sensors of the same type simultaneously. When working with the ASM series, the sensors connected need to be of the same type. Only exception being channel 1, which can always be used for the temperature reference sensor.

Please find more information about JOFRACAL calibration software in specification sheet SS-CP-2510, which may be found at www.jofra.com. It is also possible to download JOFRACAL from the web-site.

REQUIREMENTS JOFRACAL

Minimum hardware requirements:

- Intel® Pentium® II 1.4 GHz processor.
- 64MB RAM (128MB recommended)
- 80MB free disk space on hard disk (120MB recommended) prior to installation
- Standard VGA (800x600, 256 colours). 1024x768 recommended.
- CD-ROM drive for installation of program
- 1 or 2 free RS-232 serial ports, depending on configuration

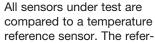
Minimum software equirements:

- Microsoft Windows® 98,Microsoft Windows® NT 4.0, Microsoft Windows® 2000, Microsoft Windows® ME, Microsoft Windows® XP, Vista.
- System fonts: MS Sans Serif and Arial



JOFRA STS REFERENCE SENSORS

The ASM series handles signals from 2-, 3- and 4 wire RTD's, TC's, transmitters, thermisters, temperature switches and voltage.





ence sensor can be the internal reference sensor in a dryblock or an external reference sensor, which is connected to channel one on the ASM multi-scanner.

To get an ideal reference system, JOFRA offers a range of reference sensors. All JOFRA Superior Temperature Standard sensors are economical and offer fast response times, low immersion depths, compact physical sizes, and specified low drift rates: even at high temperatures. These are all important considerations when selecting a reference sensor.

Please find more information in accessory sheet AS-CP-2210, which may be found at www.jofra.com

SYSTEM ACCURACY - STS SENSOR

-50 to 400° C / -58°F to 752° F $\pm 0.050^{\circ}$ C / $\pm 0.090^{\circ}$ F 1) 2) -50 to 400° C / -58°F to 752° F $\pm 0.070^{\circ}$ C / $\pm 0.126^{\circ}$ F 1) 3) -50 to 650° C / -58°F to 1202° F $\pm 0.080^{\circ}$ C / $\pm 0.144^{\circ}$ F 1) 2) -50 to 650° C / -58°F to 1202° F $\pm 0.110^{\circ}$ C / $\pm 0.198^{\circ}$ F 1) 3)

Note: System accuracy using STS-100 sensor, 12 months use - order system calibration for full documentation / traceability

- Specified at 95% confidence interval k=2, over full range, including I calibration uncertainty, excluding 1 LSD (Least Significant Digit).
- 2) Excl. sensor drift (please see long term stability at page 5)
- 3) Incl. sensor drift (please see long term stability at page 5) after 100 hours at max. temperature.

FUNCTIONAL SPECIFICATIONS

Power supply	
Input	
Scanning rate	
Scanning rate	Max. 5 channels per seconds

PHYSICAL SPECIFICATIONS

Instrument dimensions
L x W x H250 x 249 x 69 mm (9.8 x 9.8 x 2.7 in)
Instrument weight
Net weight
Shipping (including carrying case)
Weight
Shipping (without carrying case)
Weight4.4 kg (9.7 lb)

Miscellaneous
Serial data interfaceRS232
Specification temperature 20 to 26°C (68 to 79°F)
Operating (ambient) temperature 0 to 40°C (32 to 104°F)
Storage (ambient) temperature20 to 50oC (-4 to 122oF)
Humidity 0 to 90% RH @ 30°C
CE ConformityEN61326

Size: L x W x H....350 x 560 x 180 mm (13.8 x 22.1 x 7.1 in)

INPUT SPEC'S (A MODELS ONLY)

All input specifications apply to the instrument connected

Output voltage	
Output current	Maximum 28 mA
Accuracy automatic cold juncti	ion compensation
ASM-801/802±0.20°C (±0.36°F	
ASM-803±0.50°C (±0.90°F	
Temperature drift outside 20 to 26	

Input specifications

Transmitter supply

A-models when used with	th other equipment *
RTD 4-wire	2.5 ppm rdg. (0-400 ohm)
	15 ppm rdg. (400-4000 ohm)
	ppm rdg. + 50 mohm (0-400 ohm)
15 ppn	n rdg. + 50 mohm (400-4000 ohm)
mA	1 ppm rdg. (0-24 mA)
MV, V	2uV

^{*} Accuracies from the connected instruments has to be added

INPUT SPEC'S (B MODELS ONLY)

ransmitter supply
Output voltage24VDC +10% Output current
ransmitter input mA
Range
oltage input VDC
Range
witch input
witch dry contacts Sest voltage
TD input specifications
signal type
or 3-wire input add 50 m Ω assuming all three RTD leads are natched. For 2-wire add 100 m Ω .

Thermocouple specif	fications	
Signal range		-10mV – 78 mV
Accuracy	. ±(0.005% of rdg. +	0.005% of F.S.)

Accuracy automatic cold junction compensation

ASM-801/802±0.20°C (±0.36°	F) @ ambient temperature
	20 to 26°C (68 to 79°F)
ASM-803±0.50°C (±0.90°	F) @ ambient temperature
	20 to 26°C (68 to 79°F)
Temperature drift outside 20 to 2	26°C 0.05°C/°C
(0.05°F/°F)	

4-wire RTD Type	Те	mperat	12 months accuracy			
	°C	;	۰	F	°C	°F
	From	То	From	То		
Pt10	-200	-80	-328	-112	0.198	0.357
alpha 385	-80	0	-112	32	0.210	0.378
	0	100	32	212	0.224	0.403
	100	155	212	311	0.225	0.405
	155	320	311	608	0.234	0.422
	320	420	608	788	0.250	0.450
	420	660	788	1220	0.263	0.473
	660	800	1220	1472	0.292	0.525
Pt50	-200	-80	-328	-112	0.042	0.076
alpha 385	-80	0	-112	32	0.046	0.083
	0	100	32	212	0.051	0.091
	100	155	212	311	0.052	0.093
	155	320	311	608	0.057	0.102
	320	420	608	788	0.062	0.112
	420	660	788	1220	0.069	0.124
	660	800	1220	1472	0.078	0.141
Pt100	-200	-80	-328	-112	0.023	0.041
alpha 385	-80	0	-112	32	0.026	0.046
	0	100	32	212	0.029	0.052
	100	155	212	311	0.030	0.054
	155	320	311	608	0.034	0.062
	320	420	608	788	0.038	0.069
	420	660	788	1220	0.044	0.080
	660	800	1220	1472	0.052	0.093
Pt200	-200	-80	-328	-112	0.247	0.445
alpha 385	-80	0	-112	32	0.262	0.471
	0	100	32	212	0.278	0.500
	100	155	212	311	0.279	0.502
	155	320	311	608	0.290	0.522
	320	420	608	788	0.309	0.556
	420	660	788	1220	0.323	0.582
	660	800	1220	1472	0.358	0.645
Pt500	-200	-80	-328	-112	0.101	0.182
alpha 385	-80	0	-112	32	0.108	0.194
	0	100	32	212	0.116	0.208
	100	155	212	311	0.117	0.210
	155	320	311	608	0.123	0.222
	320	420	608	788	0.133	0.239
	420	660	788	1220	0.141	0.254
	660	800	1220	1472	0.158	0.285

Pt1000	-200	-80	-328	-112	0.052	0.094
alpha 385	-80	0	-112	32	0.056	0.102
	0	100	32	212	0.062	0.111
	100	155	212	311	0.063	0.113
	155	320	311	608	0.068	0.122
	320	420	608	788	0.074	0.133
	420	660	788	1220	0.081	0.145
	660	800	1220	1472	0.092	0.165
M50	-200	-80	-328	-112	0.039	0.070
alpha 428	-80	0	-112	32	0.042	0.076
	0	100	32	212	0.045	0.081
	100	155	212	311	0.045	0.081
	155	200	311	392	0.046	0.083
M100	-200	-80	-328	-112	0.021	0.038
alpha 428	-80	0	-112	32	0.023	0.041
	0	100	32	212	0.026	0.047
	100	155	212	311	0.026	0.047
	155	200	311	392	0.027	0.049



The ASM-800 will fit into a lot of process industries and especially pharmaceutical, oil & gas and power plants. Original equipment manufacturers (OEM) will also benefit from calibrating and documenting multiple temperature sensors before final installation.

TC	Te	emperat	12 m	onth		
Type		omporat.	accu	racy		
	°C °F			F	°C	°F
	From	То	From	То		
В	250	320	482	608	1.31	2.35
	320	420	608	788	0.99	1.77
	420	660	788	1220	0.65	1.17
	660	800	1220	1472	0.56	1.01
	800	1000	1472	1832	0.44	0.78
	1000	1200	1832	2192	0.41	0.74
	1200	1400	2192	2552	0.39	0.70
	1400	1600	2552	2912	0.38	0.69
	1600	1820	2912	3308	0.40	0.72
E	-250	-200	-418	-328	0.74	1.34
	-200	-100	-328	-148	0.18	0.32
	-100	0	-148	32	0.09	0.17
	0	155	32	311	0.06	0.11
	155	320	311	608	0.06	0.12
	320	420	608	788	0.07	0.12
	420	660	788	1220	0.08	0.14
	660	800	1220	1472	0.09	0.16
	800	1000	1472	1832	0.10	0.19
J	-210	-100	-346	-148	0.23	0.41
,	-100	0	-148	32	0.10	0.18
	0	155	32	311	0.08	0.14
	155	320	311	608	0.09	0.16
	320	420	608	788	0.09	0.17
	420	660	788	1220	0.09	0.17
	660	800	1220	1472	0.09	0.17
	800	1000	1472	1832	0.11	0.21
	1000	1200	1832	2192	0.13	0.23
К	-250	-200	-418	-328	0.94	1.69
	-200	-100	-328	-148	0.27	0.49
	-100	0	-148	32	0.14	0.24
	0	155	32	311	0.10	0.19
	155	320	311	608	0.11	0.20
	320	420	608	788	0.11	0.20
	420	660	788	1220	0.13	0.23
	660	800	1220	1472	0.14	0.24
	800	1000	1472	1832	0.14	0.24
	1000	1200	1832	2192	0.17	0.31
	1200	1372	2192	2501,6	0.17	0.36
N	-250	-200	-418	-328	1.37	2.47
"	-200	-100	-328	-148	0.41	0.74
	-100	0	-148	32	0.41	0.74
	-100	155	32	311		
					0.15	0.27
	155	320	311	608	0.13	0.23
	320	420	608	788	0.12	0.22
	420	660	788	1220	0.13	0.23
	660	800	1220	1472	0.14	0.24
	800	1000	1472	1832	0.15	0.27
	1000	1200	1832	2192	0.16	0.29
	1200	1300	2192	2372	0.17	0.31

TC	_		12 m	onth		
Туре	16	mperat	e	accu	racy	
	°C	;	۰	F	°C	°F
	From	То	From	То		
R	-50	0	-58	32	1.30	2.35
l	0	155	32	311	0.78	1.40
	155	320	311	608	0.47	0.84
	320	420	608	788	0.40	0.73
	420	660	788	1220	0.39	0.70
	660	800	1220	1472	0.35	0.63
	800	1000	1472	1832	0.36	0.64
	1000	1200	1832	2192	0.34	0.61
	1200	1400	2192	2552	0.34	0.60
	1400	1600	2552	2912	0.35	0.62
	1600	1768	2912	3214,4	0.41	0.74
S	-50	0	-58	32	0.98	1.76
	0	155	32	311	0.78	1.40
	155	320	311	608	0.49	0.89
	320	420	608	788	0.45	0.81
	420	660	788	1220	0.41	0.73
	660	800	1220	1472	0.40	0.72
	800	1000	1472	1832	0.39	0.70
	1000	1200	1832	2192	0.38	0.69
l	1200	1400	2192	2552	0.38	0.69
	1400	1600	2552	2912	0.39	0.71
	1600	1768	2912	3214,4	0.46	0.83
Т	-250	-200	-418	-328	0.65	1.17
	-200	-100	-328	-148	0.27	0.49
	-100	0	-148	32	0.15	0.26
	0	155	32	311	0.10	0.18
	155	320	311	608	0.08	0.15
	320	400	608	752	0.08	0.14



ORDERING INFORMATION

Order number			Description Base model number
ASM801 ASM802 ASM803			ASM-801 series (with 8 universal screw plugs) ASM-802 series (wth 8 TC plugs) ASM-803 series (with 8 LEMO plugs)
	A B		Model version Basic model no built-in measuring circuit Including built-in measuring circuit
		F H	Calibration certificate Traceable certificale Accredited certificate
		С	Options Carrying case

ASM801BFC Sample order number

JOFRA ASM-801 B with standard accessories, traceable certification and carrying case.

When ordering an A model or you want to connect several ASM scanners please remember to order connection cables (see below).

STANDARD DELIVERY

- ASM signal multi-scanner (user specified)
- Mains adapter
- RS232 cable
- JOFRACAL software
- JOFRALOG software (B models only)
- Reference manual
- Screw driver (ASM-801 only)

ACCESSORIES

Connection cables:

122823	Cable with banana / LEMO connection
	(ASM-A to ATC / ASC300 - RTD / Volt / mA)
125534	Cable (1150 mm) with male LEMO / LEMO connection
	(ASM-A to AMC910 / DTI-1000 - RTD)
125587	Cable with minicompensation / LEMO connection
	(ASM-A to ATC / ASC300 / AMC910 - TC)
125618	Kit with RS232 cable and cable (650 mm) with male LEMO /
	LEMO connection (ASM to ASM)

Other accessories:

120517	Thermocouple male plug type K (ASM-802)
120514	Thermocouple male plug type N (ASM-802)
120515	Thermocouple male plug type T (ASM-802)
120519	Thermocouple male plug type TYPE Cu-Cu (ASM-802)
125620	LEMO connection with strain relief (ASM-803)
60E151	1 meter, 4 Core cable with shield for Pt100 (ASM-803)
125002	Edgeport converter with 4 RS232 ports.
	Connected and powered by the USB connection to the PC.
	Tested with JOFRA calibrators



AMETEK Calibration Instruments

is one of the world's leading manufacturers and developers of calibration instruments for temperature, pressure and process signals as well as for temperature sensors both from a commercial and a technological point of view.

JOFRA Temperature Instruments

Portable precision thermometers. Dry-block and liquid bath calibrators: 4 series, with more than 25 models and temperature ranges from -90° to 1205°C / -130° to 2200°F. All featuring speed, portability, accuracy and advanced documenting functions with JOFRACAL calibration software.

JOFRA Pressure Instruments

Convenient electronic systems ranging from
-1 to 1000 bar (25 inHg to 14,500 psi) multiple choices of pressure ranges, pumps and
accuracies, fully temperature-compensated
for problem-free and accurate field use.

JOFRA Signal Instruments

Process signal measurement and simulation for easy control loop calibration and measurement tasks - from handheld field instruments to laboratory reference level bench top instruments.

JOFRA / JF Marine Instruments

A complete range of calibration equipment for temperature, pressure and signal, approved for marine use.

FP Temperature Sensors

A complete range of temperature sensors for industrial and marine use.

M&G Pressure Testers

Pneumatic floating-ball or hydraulic piston dead weight testers with accuracies to 0.015% of reading.

M&G Pumps

Pressure generators from small pneumatic "bicycle" style pumps to hydraulic pumps generating up to 1,000 bar (15,000 psi).

...because calibration is a matter of confidence

AMETEK®

CALIBRATION INSTRUMENTS

Headquarters:

AMETEK Denmark A/S Gydevang 32-34 • 3450 Allerød • Denmark Tel: +45 4816 8000 • ametek@ametek.dk

Sales & Service:

Europe, Asia, Africa, Middle East and South America

Information in this document is subject to change without notice. ©2008, by AMETEK, Inc., www.ametek.com. All rights reserved.

Pub code SS-CP-2360-US Issue 0901

www.ametekcalibration.com www.jofra.com

Sales & Service Offices:

AMETEK Mansfield & Green (North America)
Tel: +1 800 527 9999 • cal.info@ametek.com

AMETEK Singapore Pte. Ltd. (Singapore) Tel: +65 6 484 2388 • aspl@ametek.com.sg

AMETEK Inc. Beijing Rep. Office (China)
Tel: +86 10 8526 2111 • jofra@ametek.com.cn

AMETEK GmbH (Germany)

Tel: +49 2159 9136 510 • info.mct-de@ametek.de

AMETEK Calibration Instruments (UK)
Tel: +44 (0) 1489 486 404 • jofra@ametek.co.uk