

BCM 200



BREAKER CONDITION MONITOR



Compact and

COMPANY OVERVIEW

With over 30 years experience,
Hathaway is a market leader in the
development of instrumentation to
address the specific needs of power
utilities throughout the world.

Our areas of expertise include:

- Fault / Event Recording
- Power Quality Recording
- Fault Locating
- Circuit Breaker Testing
- Circuit Breaker ConditionMonitoring
- Remote Terminal Units,
 Distribution Automation and
 SCADA Systems

The Manufacturing Division has been accredited to ISO 9001 which underlines the company's commitment to produce quality products for a global market.

Our expertise, experience and versatility allow us to introduce a high degree of systems flexibility.

This has resulted in the development of the BCM 200 Breaker Condition Monitor.

The BCM 200 - a low cost test system providing accurate information on the day-to-day condition of <u>all</u> types of breaker.

affordable, the ideal breaker monitor

A low cost condition monitoring system for circuit breakers

BCM 200

A permanently installed monitoring system for implementation of condition based maintenance programs.

This compact monitor features:

- Design that easily fits into breaker control cabinets
- Analysis performed on every breaker operation
- Automatic "fingerprint" comparison of breaker characteristics
- Accumulated fault current arcing time (e.g., I²t) calculated for each pole
- Alarms activated when maximum contact duty exceeded or breaker characteristic changes
- Local and remote communications
- Powerful Windows based communications and analysis software
- Manufactured to BS EN ISO 9001

The system can acquire the following information:

- Auxiliary contact opening and closing times
- Auxiliary contact bouncing times
- Open and close coil current profiles
- Mechanism operating speed
- Maximum and minimum battery voltage
- Battery charger ripple
- 3 phase fault currents
- Restrike detection

Since the BCM 200 records the current interrupted by every breaker trip, it can provide fault monitoring information on distribution systems where there are generally no other fault recording devices installed. The records obtained can thus be used to determine the magnitude and duration of faults, detect recurring faults and monitor protection performance.



The BCM 200, unbeatable performance

TECHNICAL OVERVIEW

The BCM 200 is a microprocessor based condition monitoring system which provides diagnostic information and can be fitted to both existing and new circuit breakers.

After every breaker operation the BCM 200 performs a "fingerprint" analysis by comparing recorded data to a reference record with programmable limits which are held in memory. If any of the limits are exceeded, an alarm is activated to indicate the characteristics of the breaker have changed beyond those deemed to be acceptable.

Test records and summaries are stored within the BCM 200's internal memory and can be retrieved at a later date via direct computer link on site or remotely via modem. Up to 30 BCM 200s can be networked together in a substation where they can communicate through a single modem.

Records and summaries can be downloaded from the BCM 200 to *Replay* 97, a Windows based software package, where they can be analyzed and archived. The software also includes a configuration program to allow local or remote modification of BCM 200 parameters.

SCM 200 D

Record summaries are also stored in a Microsoft Access database table providing open access to all recorded data.

The BCM 200 has an expansion interface which allows modules with additional analog and digital inputs to be fitted. These additional inputs can be configured to monitor gas density, mechanism travel, temperature, pressure, motor current, heater circuitry, etc.

The system has been designed for use in high voltage substations and is immune to the high levels of electrical interference typically found in this environment.

SPECIFICATION

INPUTS

Analog inputs:

3 AC channels:-

Dedicated to measuring AC currents via split-core CTs.

CT burden:-

0.05VA

3 DC channels:-

Dedicated to measuring the open and close coil currents and station battery voltage.

Shunt resistance:-

 0.2Ω (5A), 0.1Ω (10A), 0.05Ω (20A).

Analog accuracy:

Better than 1%.

Analog resolution:

10 bits.

Event inputs:

Four event channels. Ranges; 20 - 60Vdc, 80 - 150Vdc or 170 - 250Vdc with external resistor.

Event accuracy:

1ms.

OUTPUTS

Alarms:

Two N/O relay contacts for BCM 200 Watchdog and Breaker Condition Alarms. Contact; 1 Form A, 5A @ 30Vdc or 250Vac.

RS232:

For communications to a PC or modem.

RS485:

For networking up to 30 BCMs to a PC or modem.

RECORDING

2kHz sample rate.

MEMORY

256k (expandable to 2Mb).

The BCM 200, unbeatable performance and price . . . from the world leader

TECHNICAL OVERVIEW

The BCM 200 is a microprocessor based condition monitoring system which provides diagnostic information and can be fitted to both existing and new circuit breakers.

After every breaker operation the BCM 200 performs a "fingerprint" analysis by comparing recorded data to a reference record with programmable limits which are held in memory. If any of the limits are exceeded, an alarm is activated to indicate the characteristics of the breaker have changed beyond those deemed to be acceptable.

Test records and summaries are stored within the BCM 200's internal memory and can be retrieved at a later date via direct computer link on site or remotely via modem. Up to 30 BCM 200s can be networked together in a substation where they can communicate through a single modem.

Records and summaries can be downloaded from the BCM 200 to *Replay* 97, a Windows based software package, where they can be analyzed and archived. The software also includes a configuration program to allow local or remote modification of BCM 200 parameters.



Record summaries are also stored in a Microsoft Access database table providing open access to all recorded data.

The BCM 200 has an expansion interface which allows modules with additional analog and digital inputs to be fitted. These additional inputs can be configured to monitor gas density, mechanism travel, temperature, pressure, motor current, heater circuitry, etc.

The system has been designed for use in high voltage substations and is immune to the high levels of electrical interference typically found in this environment.

SPECIFICATION

INPUTS

Analog inputs:

3 AC channels:-

Dedicated to measuring AC currents via split-core CTs.

CT burden:-

0.05VA

3 DC channels:-

Dedicated to measuring the open and close coil currents and station battery voltage.

Shunt resistance:-

 0.2Ω (5A), 0.1Ω (10A), 0.05Ω (20A).

Analog accuracy:

Better than 1%.

Analog resolution:

10 bits.

Event inputs:

Four event channels. Ranges; 20 - 60Vdc, 80 - 150Vdc or 170 - 250Vdc with external resistor.

Event accuracy:

1ms.

OUTPUTS

Δlarms

Two N/O relay contacts for BCM 200 Watchdog and Breaker Condition Alarms. Contact; 1 Form A, 5A @ 30Vdc or 250Vac.

RS232:

For communications to a PC or modem.

RS485:

For networking up to 30 BCMs to a PC or modem.

RECORDING

2kHz sample rate.

MEMOR

256k (expandable to 2Mb).

TRIGGERING

Change in any event state or detection of overcurrent on any phase.

PERFORMANCE

Operating voltage:

85 - 264Vac, 80 - 340Vdc. (25 - 80Vdc optional).

Isolation

All inputs 2.5kVac channel to channel and channel to earth.

Fast transient:

Class 4, 4kV IEC 255-22-4 (IEC 801-4).

SWC

(1MHz damped sine wave).

Common mode:- 2.5kV (IEC 255-22-1).

Differential mode: 1.0kV (IEC 255-22-1).

Impulse withstand:

Common mode:- 5.0kV, 0.5J (IEC 255-5).

Differential mode:- 5.0kV, 0.5J (IEC 255-5).

Operating temperature range:

 $-30 \text{ to } +60^{\circ}\text{C} \text{ (-22 to } +140^{\circ}\text{F)}.$

CONNECTIONS

All breaker connections are terminated on a 6/32" (4.76mm) terminal block.

Expansion port:

Provides additional analog and event inputs and expansion memory up to 2Mb.

PHYSICAL DIMENSIONS

267mm (10.5") x 130mm (5.12") x 54mm (2.13"). Weight: 2kg (4.5lbs).

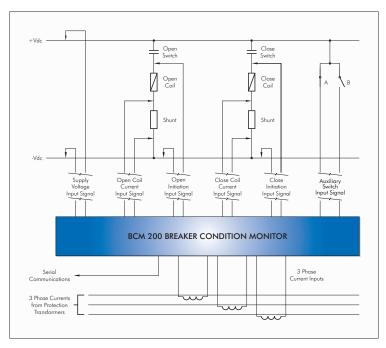
This specification may change due to our policy of continuous product development

CONNECTION AND INSTALLATION

The BCM 200 has been designed to allow it to be easily installed inside a breaker control cabinet. With an overall size of $267 \text{mm} (10.5") \times 130 \text{mm} (5.12") \times 54 \text{mm} (2.13")$ it can fit into the cabinets of most breakers.

The system can be programmed with all the information relating to the breaker prior to installation, eliminating the need for a PC in the substation.

Connections are made as shown on the wiring schematic and shunts are added in series with the operating coils to allow coil current profiles to be recorded during an operation. Once installed, the BCM 200 can be programmed with the reference fingerprints which are used to compare against future operations.

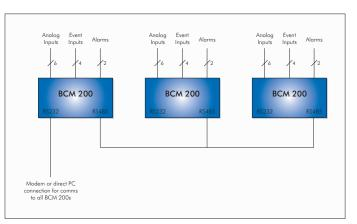


Connections to the BCM 200

DATA RETRIEVAL

The BCM 200 has two serial ports - one RS232 port and one RS485 port. The RS232 port can be used to connect the BCM 200 directly to a PC, or via modem to a remote PC, for configuration and data retrieval.

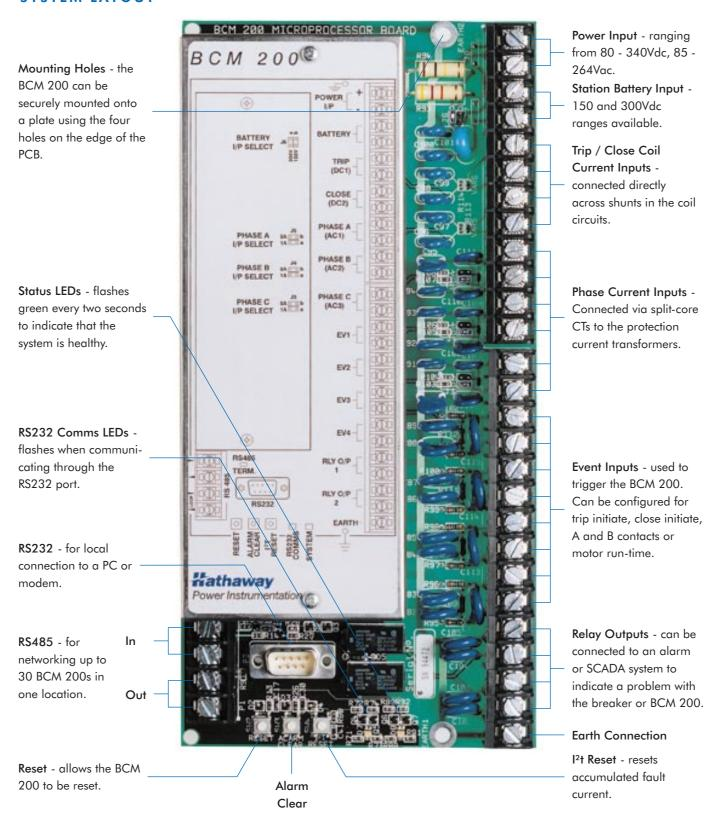
The RS485 port can be used to provide multi-drop communications, allowing multiple BCM 200s to be connected to a single modem or PC. When the RS485 port is used, one BCM 200 in the network can be designated as the master which will transmit time sync commands to the other BCM 200s.



Typical Installation

An advanced, intelligent monitor that

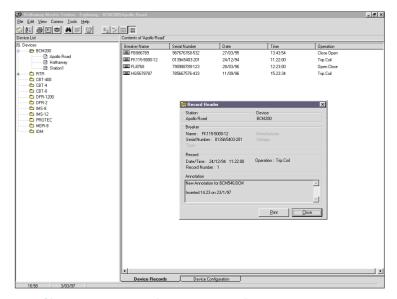
SYSTEM LAYOUT



provides analysis for all breaker types

CONFIGURATION AND ANALYSIS SOFTWARE

Replay 97 is a master station software package running on Windows 95 or Windows NT. It allows the automatic retrieval of full records, record summaries and alarm data. The software also provides graphical manipulation of the full record data including time and magnitude zoom and the ability to overlay multiple records.



Easy file management with Replay 97 Explorer

DATA MANIPULATION

Replay 97 also provides automatic alarm logging and reporting and can also be used with Hathaway's complete range of circuit breaker testing and monitoring equipment.

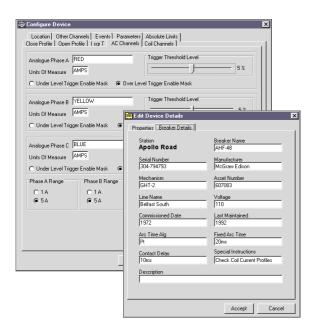
All data from these devices is stored in a Microsoft Access database which provides a comprehensive range of tools that can be used to manage, analyze and present this data.

Reports are provided that automatically highlight breaker operations that are outside specification.

COMMUNICATIONS

Replay 97 controls the communication between the BCM 200 and a PC. It can be configured to communicate either directly or remotely via modems.

Replay 97 can also be configured to automatically poll each instrument at a defined time each day and retrieve any new data that has been recorded.



CONFIGURATION

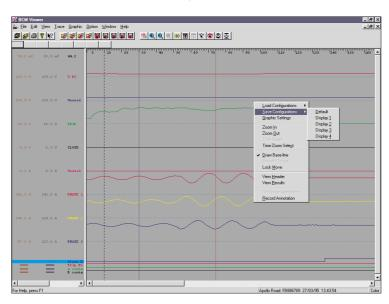
Replay*97 also incorporates a configuration facility for each supported Hathaway product.

This allows the configurable parameters to be edited, transmitted and archived in a controlled and efficient manner.

DEMONSTRATION DISK

A demonstration disk of the *Replay* 97 software is available on request.

Contact Hathaway for details.



Display and Configure Records with the BCM Viewer



15 Wildflower Way Belfast BT12 6TA Northern Ireland

Telephone: +44 1232 225200 Fax: +44 1232 225225

Internet: www.hathaway-systems.com

8228 Park Meadows Drive Littleton Colorado 80124 U.S.A.

Telephone: +1 303 799 8200 Fax: +1 303 799 8880 e-mail: info@hathawaycorp.com