Crystal

ACCURACY · PRESSURE MEASUREMENT

bar (Gauge Pressure)

▶ 18 to 28° C

0 to 30% of Range: ±(0.01% of Full Scale) 30 to 110% of Range: ±(0.035% of Reading) Vacuum*: ±(0.05% of Full Scale**)

►-20 to 50° C

0 to 30% of Range: ±(0.015% of Full Scale)

30 to 110% of Range: ±(0.050% of Reading)

Vacuum*: ±(0.05% of Full Scale**)

* Applies to 30 bar and lower ranges only.

** Full Scale is the numerical value of the positive pressure range.

barA (Absolute Pressure with BARO Option)

▶ All absolute accuracies are equivalent to the gauge pressure accuracies, except as noted below.

3 bar Range: Gauge Accuracy + 0.0003 barA

10 bar Range: Gauge Accuracy +0.0001 barA

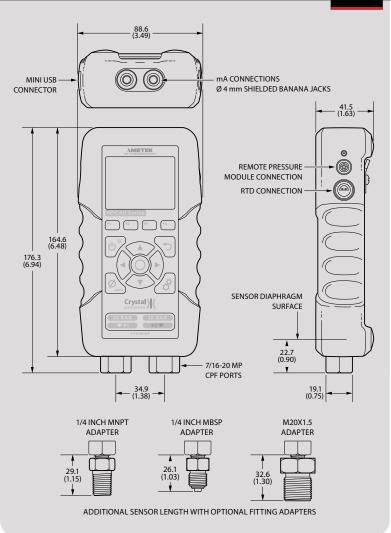
Includes all effects of linearity, hysteresis, repeatability, temperature, and stability for one year.

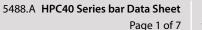
All models indicate vacuum, but vacuum specification applies to 3, 10, and 30 bar models only.

Not recommended for continuous use at high vacuum. Refer to XP2i-DP data sheet for gauges that are intended for continuous high vacuum use.

The BARO option allows you to toggle between gauge and absolute pressure.

HPC40 Series Calibrator bar









DIFFERENTIAL PRESSURE

The Tare function can improve differential pressure measurement uncertainties. Requires the use of an equalizing valve.

Full Scale Range of Both Sensors	The Greater of (+/-)							
bar	psi	mbar	inH ₂ O	mmH₂O		% of DP Reading		
3	0.0005	0.04	0.014	0.4				
10	0.0015	0.10	0.04	1.0				
30	0.005	0.4	0.14	4.0				
100	0.02	1.0	0.4	10.0	>or	0.035%		
300	0.05	4.0	1.4	n/a				
700	0.2	10.0	4.0	n/a				
1000	0.3	15.0	6.0	n/a				

Unit is enabled in CrystalControl

▶ Without tare function:

 \pm (0.05% of static line pressure reading)

PRESSURE SENSOR

Wetted Materials: (WRENCH TIGHT) 316 stainless steel	All welded, with a permanently filled diaphragm seal.
(FINGER TIGHT) 316 stainless steel	Metal to metal cone seal; O-ring can be removed if necessary.
and Viton [®] (internal o-ring)	1/4" medium pressure tube system compatible with HIP LM4 and
Diaphragm Seal Fluid: Silicone Oil	LF4 Series, Autoclave Engr SF250CX Male and Female Series.
Connection: Crystal CPF Female	Includes your choice of NPT, BSP, or M20 CPF Adapter.

BAROMETRIC REFERENCE (BARO)

Pressure Connection: Cylindrical sensor fitting of 5.8mm OD. A flexible 4.8 mm [3/16"] ID tube is recommended to connect for for calibration.

Includes all effects of linearity, hysteresis, repeatability, temperature, and stability for one year.

Exposure to environmental extremes of temperature, shock, and/ or vibration may warrant a more frequent recertification period.

Other units available depending on the installed modules.



5488.A HPC40 Series bar Data Sheet Page 2 of 7



Crystal K

CURRENT & VOLTAGE MEASUREMENT

Connection: **4 mm jacks** Maximum Voltage: **45 VDC**

Current (mA) Input

 Accuracy:
 ±(0.015% of rdg + 0.002 mA)

 mA Range:
 0 to 55 mA

 Percent Range:
 0-20, 4-20, 10-50

 Max Allowable Current:
 60 mA

 Resolution:
 0.001 mA or 0.01%

 Units:
 mA and %

 Input Resistance:
 < 17.2 Ω</td>

 Voltage Burden @ 20mA:
 < 0.35 V</td>

 Voltage Burden @ 50mA:
 < 0.86 V</td>

 HART Resistor:
 250 Ω

Includes all effects of linearity, hysteresis, repeatability, temperature, and stability for one year.

Inputs protected by a resettable fuse.

With internal or external loop supply.

temperature, and stability for one year.

mA can be displayed as a percentage, where 0 to 100% corresponds to either 0 to 20, 4 to 20, or 10 to 50 mA.

Jacks are compatible with safety sheathed banana plugs.

HPC40 Series Calibrator bar



Current (mA) Output

Accuracy: ± (0.015 of rdg + 0.002 mA) Range: 0 to 25 mA Step Time: 1 to 999 seconds Ramp Time: 5 to 999 seconds

Voltage (VDC) Input

Accuracy: ±(0.015 % of rdg + 2 mV) Range: 0 to 30 VDC Resolution: 0.001 VDC Input Impedance: > 1 MOhm

Loop Power

Fixed Output: 24 VDC Voltage Output Accuracy: ±10% Maximum Output Current: 25 mA

Switch Test

Switch Type: Dry Contact Closed State Resistance: <1K Ω Open State Resistance: >100K Ω Sample Rate: 10 Hz

Includes all effects of linearity, hysteresis, repeatability,

Switch test screen reports switch open, close, and deadband values.

5488.A HPC40 Series bar Data Sheet Page 3 of 7





HPC40 Series Calibrator bar

TEMPERATURE MEASUREMENT

 Accuracy:
 ±(0.015% of rdg) + 0.02 Ohm

 Range:
 0 – 400 Ohms

 Resolution:
 0.01 on all scales

 Units:
 °C, K, °F, R, Ω

 TCR:
 0.003850 Ω/Ω/°C (IEC 60751)

 Wiring:
 2-, 3-, and 4-wire support

Connection: Lemo Plug, 1S Series, 304 insert configuration

The proper selection of the RTD sensing element is very important as the error associated with this device is the majority of the overall system measurement uncertainty. IEC 751 is the standard that defines the temperature versus resistance for 100 Ω , 0.00385 $\Omega/\Omega/^{\circ}$ C platinum RTDs. IEC 751 defines two classes of RTDs: Class A and B. Class A RTDs operate over the -200 to 630°C range versus -200 to 800°C for the Class B elements. For example, the Class A uncertainty is about half that of the Class B elements as illustrated in the following table.

			Class A					Cla	ss B		
Temperature °C	HPC40 Uncer	Series tainty		Class A Uncertainty		HPC40 + Class A Uncertainty		Class B Uncertainty		HPC40 + Class B Uncertainty	
C	±Ω	±°C	±Ω	±°C	±Ω	±°C	±Ω	±°C	±Ω	±°C	
-200	0.02	0.05	0.24	0.55	0.24	0.55	0.56	1.30	0.56	1.30	
0	0.04	0.09	0.06	0.15	0.07	0.17	0.12	0.30	0.12	0.31	
200	0.05	0.13	0.2	0.55	0.21	0.56	0.48	1.30	0.48	1.31	
400	0.06	0.17	0.33	0.95	0.33	0.96	0.79	2.30	0.79	2.31	
600	0.07	0.21	0.43	1.35	0.44	1.37	1.06	3.30	1.06	3.31	
800	0.08	0.25	0.52	1.75	0.53	1.77	1.28	4.30	1.28	4.31	

OPERATING TEMPERATURE

Temperature Range: -20 to 50° C (-4 to 122° F)

< 95% RH, non-condensing. No change in pressure, electrical, or temperature accuracy over operating temperature range. Gauge must be zeroed to achieve rated specification.

LCD readable in sunlight.

Includes all effects of linearity, hysteresis, repeatability,

Combine with part number 127387 for a -45 to 150°C temp-

erature sensor. Contact us to add a calibration certificate.

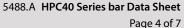
temperature, and stability for one year.

DISPLAY

Screen: 320 x 240 pixel graphical display

Display Rate: 3 readings/second (standard) 10 readings/second (switch test and peak hi/lo modes)







Crystal

POWER

Туре	Cell Voltage
Alkaline	1.5 V
NiMH	1.2 V
Lithium	1.5 V

Battery Life: >12 hours non-sourcing >8 hours when sourcing 12 mA

Recharge Time: **16 hours*** (Using Eneloop 2100 mA hr)

* Charging is done through USB.

DATA/COMMUNICATION

Digital Interface: mini-USB

The mini USB will power the HPC40 Series with or without the batteries installed.

Uses 4 alkaline AA (LR6) batteries.

ENCLOSURE

 Weight:
 689 g (24.3 oz)
 Weight is for dual sensor model with protective boot installed.

 Rating:
 IP65
 LCD protected from impact damage by 0.5 mm (0.02") thick polycarbonate lens.

 Housing:
 Machined Aluminum

 Keypad and Labels:
 UV Resistant Silicone

STORAGE TEMPERATURE

Temperature Range: -40 to 75° C (-40 to 167° F)

Batteries should be removed if stored for more than one month.

SPECIAL FEATURES

The following requires the use of our free CrystalControl software

Remove: Unwanted pressure units.

Auto Off: Adjust automatic shutoff settings.

Calibration: Calibrate the modules and enter new Calibrated On and Calibration Due dates.

User Defined Unit: Define and display any pressure units not included, or to use the gauge to display force, level or other pressure related parameters.

HPC40 Series Calibrator bar

CERTIFICATIONS



HPC40 Series complies with the Electromagnetic Compatibility and the Pressure Equipment Directives.



This HPC40 Series complies with the Australian requirements for the C-tick mark. The instrument was tested against AS/NZS 3548, C-tick EMC/EMI requirements.







HPC40 Series Calibrator bar

RANGE & RESOLUTION TABLE

			Display F	Display Resolution								
P/N	Range (bar)	Over- pressure	bar	mbar	kPa	MPa	psi	in H₂O	in Hg	mm Hg	mm H₂O	kg/cm²
3BAR	3	3.0 x	0.0001	0.1	0.01		0.001	0.01	0.001	0.01	1	0.0001
10BAR	10	2.0 x	0.0001	0.1	0.01	0.00001	0.001	0.1	0.01	0.1	1	0.0001
30BAR	30	2.0 x	0.001	1	0.1	0.0001	0.01	0.1	0.01	0.1		0.001
100BAR	100	2.0 x	0.001		0.1	0.0001	0.1		0.1			0.001
300BAR	300	1.5 x	0.01		1	0.001	0.1		0.1			0.01
700BAR	700	1.5 x	0.01		1	0.001	1					0.01
1KBAR	1000	1.3 x	0.01		1	0.001	1					0.01

(Add one digit of resolution for differential mode.)

ORDERING INFORMATION

Number of Sensors-1st Pressure Range P/N/2nd Pr Range		Adapter	CPF* Fitting Kits	Pump System**	Liquid (Systems C-H)	Carrying Case~			
HPC41(Single)	No (omit)	1/4 NPT (omit)	No (omit)	No Pump(omit)					
HPC42 (Dual)	YesBARO	G 1/4 B BSP	NPT Kit (4013) N	System A (pneumatic) 0 to 2 barAXX	Full (omit)	Aluminum (omit)			
		M20x1.5 M20	BSP Kit (4015) B	System A (pneumatic) 0 to 40 barAHX	Drained E	WaterproofW			
				System B (pneumatic) -0.91 to 2 barBXX	1				
SAMPLE PART NUMBERS				System B (pneumatic) -0.91 to 40 barBHX	* CPF Fitting Kits can only be ordered as part of a Pump Sys				
HPC41-100BARSingle	Sensor (100 bar) HPC40 with a	1/4" NPT pressure fittir	ng.	System C (oil) 0 to 200 barCXX					
HPC42-300BAR-1KBAR-BAR0-BSP Dual S	ensor (300 bar/1000 bar) HPC4	System C (oil) 0 to 350 barCHX	All fittings are rated to 700 bar, with the exception of the MPF-1/20TF rated to 350 bar.						
pressu	ire fitting.			System D (oil) 0 to 350 bar	** Refer to the following page for a more detailed descrip				
	ensor (100 bar/700 bar) HPC40	System D (water) 0 to 350 barDWX	each Pump System.						
a Syste	em G pump system; and a wate	rproof carrying case.		System E (oil) 0 to 700 barEOX	 The Waterproof Case is an <i>option</i> for Systems A, B, 				
			System F (oil) 0 to 1000 bar	The Waterproof Case is the only option for Systems G a					
Ordering a Pump System Only		System F (water) 0 to 1000 bar							
Any pump system, carrying case, and connection	fittings for an HPC40 Series of	System G (oil) 0 to 1000 barGOX							
separately from the gauge. Enter HPC40-NONE	followed by the Pump Syster	System G (water) 0 to 1000 barGWX	vx l						
Case option code.		System H (oil/pneumatic) -0.91 to 40 bar and 0 to 350 bar							

SAMPLE PART NUMBERS

HPC40-NONE-GWX-W System G pump system with a waterproof carrying case.

5488.A HPC40 Series bar Data Sheet Page 6 of 7





900 Series

PUMP SYSTEMS

All pump systems for the HPC40 Series include 1/4 NPT and BSP female fittings and a carrying case with custom insert. Additional fittings and accessories included with individual systems are listed below.

Systems A... AXX (T-960), AHX (T-970) MPH-1 hose, bonded seals, o-ring kit, and teflon tape.



- Systems B... BXX (T-965), BHX (T-975-CPF) MPH-1 hose, bonded seals, o-ring kit, and teflon tape.
- Systems C... CXX (T-620), CHX (T-620H-CPF) MPH-1 hose, MPF-CAP, MPM-PLUG, bonded seals, and teflon tape.



- Systems D... DOX and DWX (P-018-CPF) Bonded seals and teflon tape.
- System E... EOX (P014) Bonded seals and teflon tape.

P-018-CPF



- Systems F... FOV and FWV (T-1-CPF) Bonded seals and teflon tape.
- Systems G ... GOX and GWX (GaugeCalHP) Carrying case hold-down straps.

System H... HOX (T-975-CPF and T-620H-CPF) MPF-CAP, MPM-PLUG, bonded seals, o-ring kit, and teflon tape.

CPF FITTING KITS

▶ NPT Kit... -N (4013) Includes MPF-1/8QTF, MPF-1/4QTF, and MPF-1/2QTF.

T-1-CPF

Includes MPF-1/8QTF, MPF-1/4QTF, and MPF-1/2QTF. ► BSP Kit...-B (4015)

Includes MPF-1/8BSPF, MPF-1/4BSPF, MPF-3/8BSPF, and MPF-1/2BSPF.

HPC40 Series Calibrator bar

STANDARD DELIVERY

- HPC41 or HPC42
- Traceable calibration certificate with data at five temperatures
- 4 x AA batteries
- Your choice of adapters (NPT, BSP, and M20)
- Protective Boot
- Test Leads, red and black with clips
- Velco strap
- User manual
- Mini-USB Cable

COMPLIMENTARY PRODUCTS

Crystal Engineering offers a wide range of products that work with the HPC40 Series:

- Fittings that connect without tools, safely and without leaks
- Lightweight, super flexible high pressure hoses
- Fitting kits and adapters
- Pneumatic hand pumps
- Hydraulic hand pumps
- Portable pressure comparators



crystalengineering.net 5488.A HPC40 Series bar Data Sheet © 2014 Crystal Engineering Corporation 708 Fiero Lane, Suite 9, San Luis Obispo, California 93401-8701 Page 7 of 7

