

TCM Series Motorized Test Stands

100 lbf (500 N) & 350 lbf (1500 N)



Features

Chatillon \

Key Features

▶ Easy Operation

A single key press to start the test and a return to zero function saves time. A high maximum speed of 40 in/min (1016 mm/min) further reduces cycle time.

▶ Smart Functionalities

The large touch sensitive buttons feature haptic feedback that reduces the time taken to configure and run a test while reducing operator errors. Tests can be configured to pull to a set position or cycle between 2 positions. When combined with specific Chatillon force gauges, additional features such as driving to a load limit and recording break forces become available

► Accurate Test Results

Combined with the Chatillon DF II Series force gauges the load accuracy exceeds 0.1% full scale. Advanced electronics enable set speed accuracy of < 0.1% of set speed value and data sampling rates up to 10 KHz.

► Large Working Area - Small Footprint

The compact TCM features a large throat depth enabling samples up to 7.96 in (200 mm) diameter to be tested, yet retains a compact footprint.

▶ Data Analysis and Integrity

Optional Chatillon ForceTest software allows viewing data in graphical form, data logging, result calculations, pdf report creation and data export. Download your free trial version now at www.ametektest.com.



Jog Down



A Modular System

The TCM Series offers you a flexible force measurement solution that matches your exact needs. This way you get a solution that lives up to your requirements, without costs for additional features you do not need. Should your needs change over time then it is easy to upgrade your TCM solution to fit your new requirements.

Base Solution

The TCM Series can be used in combination with Chatillon DFE or DFS Series force gauges. This way, if you already have a Chatillon force gauge available, you only need to aquire the TCM Series test stand to get started on your force testing, enjoying all of

the benefits that the TC Series has

- Haptic feedback buttons
- 2 positions

Extra Benefits

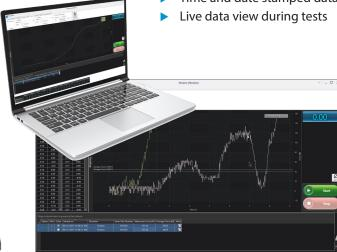
By adding a digital force gauge from the Chatillon DFE or DFS Series to your TCM Series test stand, additional features will become available enabling you to perform a more advanced, fast and easy force testing on your specimens.

- Drive to load limit
- Password protection
- Pass/Fail limits
- Average load
- Statistics
- Peak break force
- Contact close feature
- Access to ForceTest PC software

Fast and Easy Analysis

Adding the Chatillon ForceTest software will power up your TCM Series force testing solution and will turn your analysis into a fast and simple process. By combining the DFE or DFS Series gauge and the ForceTest software with the TCM Series you obtain:

- Seamless serial data communication from the test machine to your computer
- Save test setup and achieve faster workflow
- Export data as CSV or PDF
 - Time and date stamped data







Specifications

Technical Specifications

Force Capacity

Speed Range

Speed Accuracy

0.1% of set speed value

Crosshead Travel

Supply Voltage

207-253 VAC at 50 Hz or 103.5-126.5 VAC at 60 Hz

Load Measurement

Chatillon DF Series gauge

Software

ForceTest

Weight

57 lbs / 26 kg - Standard height 69 lbs / 32 kg - Extended height

Shipping Weight

197 lbs / 90 kg - Standard height 209 lbs / 94 kg - Extended height

Throat Depth

3.98 in / 100 mm

Operating Temperature

50-104° F / 10-40° C

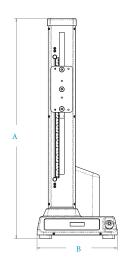


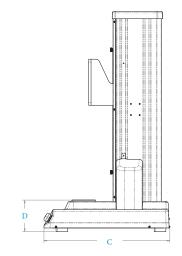


Chatillon X

Dimensions

Α	Hoight	TCM100	29.7 in /754 mm
	Height	TCM100 Extended	45.7 in / 1161 mm
		TCM350	29.7 in /754 mm
		TCM350 Extended	45.7 in / 1161 mm
В	Width	TCM100	10.8 in /275 mm
	wiath	TCM350	10.8 in /275 mm
С	Donth	TCM100	17 in /431 mm
	Depth	TCM350	17 in /431 mm
D	Dasa Hairdat	TCM100	4.3 in / 108 mm
	Base Height	TCM350	4.3 in / 108 mm





Ordering

Order Number			Description		
					Model / Force
TCM100			TCM100, 100 lbf / 500 N		
TCN	TCM350			TCM350, 350 lbf / 1500 N	
				Crosshead Travel Height	
	S			Standard 16"	
	Е			Extended 32"	
					Power
		1	15		115 VAC 60 Hz, US Power Cord
		2	30		230 VAC 50 Hz, UK and EU Power Cord
	230CNAU			230 VAC 50 Hz, China and Australia Power Cord	
					Mounting
				Α	1/2-20F thread in base with 5/16 18M and 10/32M Base Adapter Coupling Kit
				В	5/8" Eye End in Base and 5/8" Eye End Adapter Kit for DFE/DFS gauges
TCM	1100	E 2	30	A	Sample order number TCM100 Extended, 230 VAC 50 Hz UK and EU Power Cord and with a Base Adapter Coupling Kit





Accessories

Standard Accessories

Description	Part Number	TCM A Version	TCM B Version
1/2-20F Thread Base Plate	6344-01	•	•
1/2-20M to 5/16-18M Coupling	17162	•	
1/2-20M to 10M/32M Coupling	NC003238	•	
5/8" Eye Adapter to 1/2 20 Male Thread/ w / Pin & Locking Rings	SPK-TLC-003		•
5/8" Eye End Kit and Grip Pin for DFE/DFS Gauges	SPK-TCM-001		•
TCM USB to PC USB Cable, 3M (for Upgrades & PC Connection)	SPK-TCM-016	•	•
TCM to DFG Cable (Load Limit Communication to TCM)	SPK-TCM-018	•	•

Optional Accessories

Remote Load Cell Adapter Kit

SPK-TCM-014

Description	Part Number
Multi-Thread Plate Kit	SPK-TCM-005
T-Slot Table	SPK-TCM-011
Foot Switch	NC002910
Splinter Shield	SPK-TCM-012
DFS Series Remote Load Cell Adapter Kit	SPK-TCM-014
3" Compression Platen	SPK-TCM-013

TCM A Version

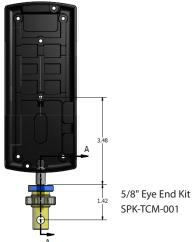


Coupling 1/2-20M to 5/16-18M 17162



Coupling 1/2-20M to 10/32M NC003238

TCM B Version







Multi-Thread Plate SPK-TCM-005



5/8" Eye Adapter to 1/2 20 Male Thread/ w / Pin & Locking Rings SPK-TLC-003



Contact



USA, Florida

Tel +1 (800) 527 9999 test.sales@ametek.com

India

Tel +91 22 2836 4750 test.sales@ametek.com

Singapore

Tel +65 6484 2388 test.sales@ametek.com China, Shanghai

Tel +86 21 5886 5111 test.sales@ametek.com

China, Beijing

Tel +86 21 8526 2111-19 test.sales@ametek.com

United Kingdom

Tel +44 (0) 1243 833 370 stc.uk@ametek.com

France

Tel +33 (0) 30 68 89 40 general.lloyd-instruments@ametek.fr

Germany

Tel +49 (0) 2159 9136 510 info.mct-de@ametek.de

Denmark

Tel +45 4816 8000 test.sales@ametek.com For detailed specifications go to the Data Sheet at ametektest.com



No part of this document may be reproduced or modified in any form or by any means, electronic or mechanical, without express written permission from AMETEK STC.

